Pseudo-Cut Strategies for Global Optimization

Fred Glover, OptTek Systems, Inc., USA Leon Lasdon, The University of Texas at Austin, USA John Plummer, Texas State University, USA Abraham Duarte, Universidad Rey Juan Carlos, Spain Rafael Marti, Universidad de Valencia, Spain Manuel Laguna, University of Colorado, USA Cesar Rego, University of Mississippi, USA

ABSTRACT

Motivated by the successful use of a pseudo-cut strategy within the setting of constrained nonlinear and nonconvex optimization in Lasdon et al. (2010), we propose a framework for general pseudo-cut strategies in global optimization that provides a broader and more comprehensive range of methods. The fundamental idea is to introduce linear cutting planes that provide temporary, possibly invalid, restrictions on the space of feasible solutions, as proposed in the setting of the tabu search metaheuristic in Glover (1989), in order to guide a solution process toward a global optimum, where the cutting planes can be discarded and replaced by others as the process continues. These strategies can be used separately or in combination, and can also be used to supplement other approaches to nonlinear global optimization. Our strategies also provide mechanisms for generating trial solutions that can be used with or without the temporary enforcement of the pseudo-cuts.

Keywords: Adaptive Memory Programming, Global Optimization, Metaheuristics, Pseudo-Cuts, Tabu Search

1. INTRODUCTION

We consider the constrained global optimization problem (P) expressed in the following general form:

(P) minimize f(x)subject to: $G(x) \le b$ $x \in \mathbb{R}^n$

DOI: 10.4018/jamc.2011100101

where x is an *n*-dimensional vector of decision variables, G is an *m*-dimensional vector of constraint functions, and without losing generality the vector b contains upper bounds for these functions. The set S is defined by simple bounds on x, and we assume that it is closed and bounded, i.e., that each component of x has a finite upper and lower bound.

We introduce strategies for solving (P) which are based on pseudo-cuts, consisting of linear inequalities that are generated for the purpose of strategically excluding certain

Copyright © 2011, IGI Global. Copying or distributing in print or electronic forms without written permission of IGI Global is prohibited.

points from being admissible as solutions to an optimization problem. The pseudo prefix refers to the fact that these inequalities may not be valid in the sense of guaranteeing that at least one globally optimal solution will be retained in the admissible set. Nevertheless, a metaheuristic procedure that incorporates occasional invalid inequalities with a provision for replacing them can yield an aggressive solution approach that can prove valuable in certain settings. The use of pseudo-cuts to create temporary restrictions in a search process was suggested in Glover (1989) in the context of a tabu search procedure. In this approach the cuts are treated in the same way as other restrictions imposed by tabu search, by drawing on a memory-based strategy to cull out certain cuts previously introduced and drop them from the pool of active restrictions. The present approach is particularly motivated by the work of Lasdon et al. (2010), where a simplified instance of such strategies was found to be effective for improving the solution of certain constrained non-convex nonlinear continuous problems.

In the present paper we likewise assume the objective function of (P) is non-convex (hence a local optimum may not be a global optimum), and allow for non-convexity in the constraints. We also allow for the presence of integer restrictions on some of the problem variables under the provision that such variables are treated by means of constraints or objective function terms that permit them to be treated as if continuous within the nonlinear setting. In the case of zero-one variables, for example, a concave function such as $x_j(1 - x_j)$ may be used that is 0 when $x_j = 0$ or 1, and is positive otherwise. See Bowman and Glover (1972) for additional examples.

We make recourse to an independent algorithm to generate trial solutions to be evaluated as candidates for a global optimum, where as customary the best feasible candidate is retained as the overall "winner". The independent algorithm can consist of a directional search (based on gradients or related evaluations) as in Lasdon et al. (2010), or may be a "black box" algorithm as used in simulation optimization as in April et al. (2006) and Better et al. (2007).

2. PSEUDO-CUT FORM AND REPRESENTATION

Our pseudo-cut strategy is based on generating hyperplanes that are orthogonal to selected rays (half-lines) originating at a point x' and passing through a second point x", so that the hyperplane intersects the ray at a point x° determined by requiring that it lies on the ray at a selected distance d from x'. The half-space that forms the pseudo-cut is then produced by the associated inequality that excludes x' from the admissible half-space. We define the distance d by reference to the Euclidean (L2) norm, but other norms can also be used.

To identify the pseudo-cut as a function of x', x'' and d, we represent the ray that originates at x' and passes through x'' by

$$x = x' + \lambda (x'' - x'), \ \lambda \ge 0.$$
⁽¹⁾

(Hence x' and x" lie on the ray at the points determined by $\lambda = 0$ and 1, respectively.)

A hyperplane orthogonal to this line may then be expressed as.

$$ax = b \tag{2.1}$$

where

$$a = (x'' - x') \tag{2.2}$$

$$b =$$
an arbitrary constant (2.3)

The specific hyperplane that contains a given point x° on the ray (1) results by choosing

$$b = ax^{\circ}.$$
 (2.4)

To identify the point x° that lies on the ray (1) at a distance d from x', we seek a value $\lambda = \lambda^{\circ}$ that solves the equation

$$d(x', x^{o}) = x' - x^{o} = d$$
(3.1)

where

$$x^{0} = x' + \lambda^{0} (x'' - x').$$
 (3.2)

Consequently, by the use of (3.2) the desired value of λ° is obtained by solving the equation

$$\sqrt{\sum_{j} \left(x_{j}^{'} - x_{j}^{0} \right)^{2}} = d$$
 (3.3).

For the value of λ° and the hyperplane thus determined, the associated half-space that excludes x" (and x') is then given by

$$ax \ge ax^{\circ}$$
. (4)

3. PSEUDO-CUT STRATEGY

We make use of the pseudo-cut (4) within a 2-stage process. In the first stage x' represents a point that is used to initiate a current search by the independent algorithm, and x" is the point obtained at the conclusion of this search phase (e.g., x" may be a local optimum). The distance d is then selected so that x° lies a specified distance beyond x".

In the second stage we take x' to be the point x'' identified in the first stage, and determine x'' by applying the independent algorithm to the problem that results after adding the pseudocut generated in the first stage. In this case d is chosen so that x° lies between x' and x'' at a selected distance from x'.

The value of d in both of these cases may be expressed as a multiple m of the distance between the points currently denoted as x' and x'', i.e.

$$d = mx'' - x' \tag{5}$$

The multiple m is selected to be greater than 1 in the first stage and less than 1 in the second. Because the points x' and x'' change their identities in the two stages, it is convenient to refer to the points generated in these stages by designating them as P0, P1, Q1, etc., as a basis for the following description (We later identify additional variations based on choosing d, x' and x" in different ways). The *pseudo-cut pool* (or simply *cut pool*) refers to all pseudocuts previously added that have not yet been discarded. The pool begins empty.

Together with the statement of the Pseudo-Cut Generation Procedure, we include parenthetical remarks, underlined and in italics, that identify specific accompanying diagrams to illustrate some of the key steps of the procedure.

Pseudo-Cut Generation Procedure (A Complete Pseudo-Code for this Procedure Appears in the Appendix)

Stage 1:

(1.1) Let x' = P0 denote a starting point for the independent algorithm, let x'' = P1 denote the best point obtained during the current execution of the algorithm, and let $x^{\circ} = Q1$ be the point determined by (3) upon selecting a value m > 1 in (5) (see Note 1). If x° violates any pseudo-cut contained in the cut pool, remove this cut from the pool. (1.2) Add the pseudo-cut (4) to the cut pool and apply the independent algorithm starting from the point Q1. Let Q2 denote the best point of the current execution. If Q2=Q1, then increase the value of m to determine

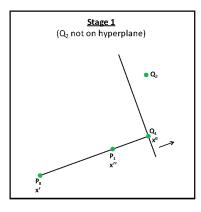
a new Q1 by (3) that replaces the previous cut that was generated for a smaller m value, and then repeat step (1.2) (without increasing an

iteration counter). Otherwise, if Q2 differs from Q1, proceed to step.

- (1.3) (see Note 2).
- (1.3) If Q2 does not lie on the hyperplane ax = ax° associated with the current pseudo-cut (4) then redefine P0 = Q1, P1 = Q2, and return to step (1.1).
 (Figure 1 shows this case and Figure 2 shows this case after returning to step (1.1).)

Copyright © 2011, IGI Global. Copying or distributing in print or electronic forms without written permission of IGI Global is prohibited.

Figure 1. Stage 1: Q, not on hyperplane



Otherwise, if Q2 lies on $ax = ax^{\circ}$, then proceed to Stage 2 (see Note 3).

(Figure 3 shows this case.)

Stage 2:

- (2.1) Remove the pseudo-cut (4) just added in step (1.2) and replace it with a new one determined as follows. Let x' = P1 and x" = Q2, and determine a point x° = R1 by (3) and (5), where m is chosen to satisfy1 > m > 0. (See Note 4 for choosing m large enough but less than 1.) If x° violates any pseudo-cut contained in the cut pool, remove this cut from the pool.
- (2.2) Add the new pseudo-cut (4) to the cut pool and apply the independent algorithm starting from the point R1. Let R2 denote the best point of the current execution. (a) If R2 = R1, then
 - redefine P0 = Q1, P1 = Q2. Otherwise, (b) if $R2 \neq R1$ (*Diagram 2.1shows this case*), then whether or not R2 lies on the cut hyperplane, redefine P0 = P1 and P1 = R2. In either case (a) or (b), return to step (1.1) of Stage 1 (see Note 5). (*Diagram 2.1.1shows this case, inherited from (b), while Figure 6 shows the case inherited from (a). Both of these two diagrams also show the new P0, P1 and Q1, and the new pseudo-cut produced at step (1.1).)*

We observe that each time the method returns to step (1.1) in the Pseudo-Cut Generation

Procedure, whether from step (1.3) or step (2.2), the current designation of P0 and P1 is compatible with the original designation, i.e., P0 always represents a point that has been used to start the independent algorithm and P1 represents the resulting best solution found on the current (most recent) execution of the algorithm.

We also remark that when the method specifies that the independent algorithm should start from Q1 in step (1.2) or from R1 in step (2.2), it may be preferable to start the method from a point slightly beyond this intersection with the current pseudo-cut hyperplane, to avoid numerical difficulties that sometimes arise in certain nonlinear methods if starting solutions are selected too close to the boundaries of the feasible region.

Illustrative Diagrams

The diagrams in Figures 1 through 6 illustrate several main components of the procedure.

A Rule for Dropping Pseudo-Cuts: We allow for pseudo-cuts to be dropped (removed from the cut pool) by a rule that goes beyond the simple provision for dropping cuts already specified in the algorithm. We consider the pseudo-cuts to have the same character as tabu restrictions that are monitored and updated in the short term memory of tabu search. We propose the use of two tabu tenures t_1 and t_2 for using such memory, where t_1 is relatively small

Figure 2. New state 1: start over

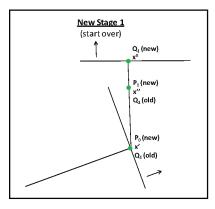
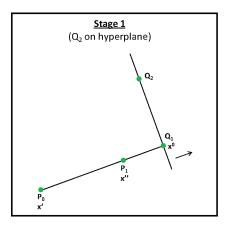


Figure 3. Stage 1: Q_2 on hyperplane



(e.g., $1 \le t_1 \le 5$) and t_2 is selected to be larger (e.g., $7 \le t_2 \le 20$). (The indicated ranges are for illustrative purposes only.) Each pseudo-cut not dropped by the instructions stipulated in the algorithm will be retained for t_1 iterations (executions of step (1.1)) after the cut is created, and then dropped after this number of iterations whenever the cut becomes non-binding (the current solution x" produced by the independent algorithm does not lie on the cut hyperplane). However, on any iteration when no cut is dropped (either directly by the algorithm or by this rule), a second rule is applied by considering the set of all cuts that have been retained for at least t_2 iterations. If this set is non-empty, we drop oldest cut from it (the one that has been retained for the greatest number of iterations).

The following additional observations are relevant.

- Note 1. The values chosen for m are a key element of the cut generation strategy in its present variation, and will depend on such things as the sizes of basins of attraction in the class of problem considered. Within step (1.1), m may be chosen to be a selected default fraction greater than 1, but bounded from below by a value that assures x^o will lie a certain minimum distance beyond x^o.
- *Note 2.* To avoid numerical problems, it is appropriate to require that Q2 differ from

Figure 4. Stage 2: Q_2 *on stage 1 hyperplane,* $R_2 \neq R_1$

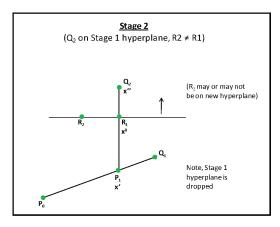
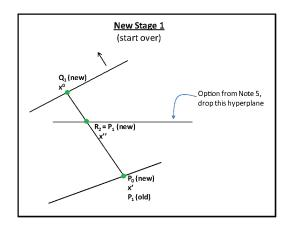


Figure 5. New stage 1: start over



Q1 by a specified amount in step (1.2) in order to be considered "not equal" to Q1. Also, the increase in the value of m in step (1.2) can be chosen either as a default percentage increase or as an amount sufficient to assure that d grows by a specified value independent of this percentage. This value of m drops back to its original value whenever the method re-visits step (1.1), but if a succession of increases in step (1.2) causes the distance separating Q1 from P1 to exceed a specified threshold (anticipated to render all feasible solutions for the original problem inadmissible relative to the pseudo-cut (4) at step (1.2)), then the procedure may be terminated or re-started from scratch from a new initial starting solution x' = P0 produced by a multi-start procedure, e.g., as described in Ugray et al. (2009).

- *Note 3.* In step (3.3) we require the point Q2 to lie a certain minimum distance from the hyperplane $ax = ax^{\circ}$ in order to be considered as not lying on the hyperplane.
- Note 4. The value of m in step (2.1) is assumed to be chosen to prevent the point Q1 from satisfying the pseudo-cut (4) produced in step (2.2). It suffices to choose m so that the distance of R1 from P1 is as least as great as the distance of Q1 from P1. (If this distance

Copyright © 2011, IGI Global. Copying or distributing in print or electronic forms without written permission of IGI Global is prohibited.

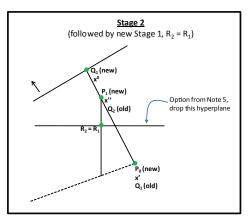


Figure 6. Stage 2: followed by new stage 1, $R_2 = R_1$

is the same, then R1 and Q1 will lie on a common hyper-sphere whose center is P1, and the pseudo-cut (4) of (2.2) is produced by a tangent to this hyper-sphere).

Note 5. An interesting possible variation in Step (2.2) that reduces the number of pseudocuts maintained, and hence constrains the search space less restrictively, is to drop the latest pseudo-cut (4) (that led to determining R2) before returning to (1.1)to generate the new pseudo-cut. (The cut thus dropped is not immediately relevant to the next step of the search in any event.) Another variation is to make sure that d is large enough to render the most recent Q2 infeasible relative to the pseudo-cut. This variation will avoid cases where sometimes Q2 may be revisited as a local optimum (The procedure may be monitored to see if multiple visits to the same Q2 point occur, as a basis for deciding if the indicated variation is relevant).

Finally, we observe that a simplified version of the Pseudo-Cut Generation Procedure can be applied that consists solely of Stage 1, with the stipulation in step (1.3) that the pseudo-cut (4) is generated and the method returns to (1.1)in all cases.

4. DETERMINATION OF THE DISTANCE D BY EXPLOITING QUICK OBJECTIVE FUNCTION AND DIRECTIONAL EVALUATIONS

In a context where a computational method exists that can relatively quickly calculate the objective function value for the point x° , and in addition can fairly quickly calculate whether a given direction is an improving direction, the value of d that determines x° can be determined implicitly rather than explicitly.

This is done by generating a number of successively larger candidate values for the scalar weight λ° , starting from $\lambda^{\circ} > 1$ for Step (1.1) of the Pseudo-Cut Generation Procedure, and starting from $\lambda^{\circ} > 0$ otherwise. For each candidate value of λ° , we then check whether one or more of the following conditions hold for the associated x° vector (It is assumed that terms like *feasible improving direction* and *stronger improving direction* are understood and need not be defined).

- *Condition 1(a).* There exists a feasible improving direction from x° that lies in the region satisfying the pseudo-cut (4).
- Condition 1(b). The direction from x° on the ray for $\lambda > \lambda^{\circ}$ is a feasible improving direction.

- *Condition 2(a).* The improving direction from Condition 1 (for a given choice of 1(a) or 1(b)) is stronger than any feasible improving direction that does not lie in the region satisfying the pseudo-cut (4).
- Condition 2(b). The improving direction from Condition 1 (for a given choice of 1(a) or 1(b)) is stronger than the direction from x° on the ray for $\lambda < \lambda^{\circ}$ (automatically satisfied the latter is not a feasible improving direction).

The conditions 1(b) and 2(b) are more restrictive than 1(a) and 2(a), respectively, but are easier to check. Condition 2 is evidently more restrictive than Condition 1.

For a selected condition, we then choose the first (smallest) candidate λ° value (and associated x°) for which the condition is satisfied. This choice then indirectly determines the distance d.

5. CHOOSING THE POINTS X' AND X"

We have previously indicated that x' is customarily chosen as a point that initiates the search of the independent algorithm, and x'' denotes the best point determined on the current pass of the algorithm, as where x'' may denote a local optimum. We now consider other choices that can be preferable under various circumstances.

It is possible, for example, that an effort to determine a point x° according to Condition 1 or 2 of the preceding section will not be able to identify a feasible point that qualifies. In this case, it may be preferable to reverse the roles of x' and x" to seek a qualifying x° on the ray leading in the opposite direction. Moreover, it may be worthwhile to examine the option of reversing the roles of x' and x" in any event, where the ultimate choice of which point qualifies as x' will depend on the evaluation of the point x° that is generated for each case.

Still more generally, the collection of candidate points from whose members a particular pair of points x' and x'' will be chosen can be generated by a variety of considerations, including those used in composing a Reference Set in Scatter Search (see, for example, Glover, Laguna, & Marti, 2000; Marti, Glover, & Laguna, 2006). Likewise the criteria for selecting x' and x" from such a collection can also incorporate criteria from Scatter Search. Here, however, we suggest three alternative criteria.

- Criterion 1. Let x'(i) and x"(i), $i = 1,...,i^*$, identify the points used to determine previous pseudo-cuts (i.e., those successfully generated and introduced at some point during the search). Let x*(i) identify the point on the ray from x'(i) through x"(i) that lies a unit distance from x'(i). Finally for a candidate pair of points x' and x", let x* denote the point on the ray from x' through x" that lies a unit distance from x'. From among the current pairs x' and x", we select the one such that x* maximizes the minimum distance from the points x*(i), $i = 1,...,i^*$.
- Criterion 2. Choose the candidate pair x' and x" by the same rule used in Criterion 1, except that x*(i) is replaced by the point x°(i) (the "x° point" previously determined from x'(i) and x"(i)), and x* is likewise replaced by the point x° determined from the currently considered x' and x".
- Criterion 2 allows for the possibility that x' and x" may lie on the same ray as generated by some pair x'(i) and x"(i), provided the point x° lies sufficiently distant from the point x°(i). This suggests the following additional criterion.
- *Criterion 3.* Employ Criterion 1 unless the minimum distance of the selected point x* from the points x*(i), i = 1,...,i* falls below a specified threshold, in which case employ Criterion 2.

A variant on Criterion 3 is to employ Criterion 1 except where the minimum distance determined from Criterion 2 exceeds a certain lower bound, where this latter may be expressed in terms of the minimum distance obtained for Criterion 1.

Copyright © 2011, IGI Global. Copying or distributing in print or electronic forms without written permission of IGI Global is prohibited.

6. ADDITIONAL CONSIDERATIONS FOR CHOOSING X^o

To this point we have assumed that x° will lie beyond x" on the ray leading from x' through x", on each execution of Step (1.1) of the Pseudo-Cut Generation Procedure. However, in some case, as in the customary application of Scatter Search, it may be preferable to select a point x° that lies between x' and x". We add this possibility as follows.

First, we stipulate that the candidate values for λ° lie in the interval $0 < \lambda^{\circ} < 1$. Second, we apply Condition 1 or Condition 2 (in either the (a) or (b) form)) to determine a value λ°_{min} which is the least λ° value that satisfies the condition (assuming such a value exists in the interval in the interval $0 < \lambda^{\circ} < 1$). Next, we examine the candidate λ° values in the reverse direction (from larger to smaller) in the interval $\lambda^{\circ}_{min} < \lambda^{\circ}$ < 1, and choose one of the following Reverse Conditions as a basis for choosing a particular candidate value.

- *Reverse Condition 1(a).* There exists a feasible improving direction from x° that lies in the region not satisfying the pseudo-cut (4).
- *Reverse Condition 1(b).* The direction from x° on the ray for $\lambda < \lambda^{\circ}$ is a feasible improving direction.
- *Reverse Condition 2(a)*. The improving direction from Reverse Condition 1 (for a given choice of 1(a) or 1(b)) is stronger than any feasible improving direction that lies in the region satisfying the pseudo-cut (4).
- *Reverse Condition 2(b).* The improving direction from Reverse Condition 1 (for a given choice of 1(a) or 1(b)) is stronger than the direction from x° on the ray for $\lambda > \lambda^{\circ}$ (automatically satisfied if the latter is not a feasible improving direction).

Finally, we identify the first (largest) λ° candidate value satisfying the selected Reverse Condition, denoted by λ°_{max} (provided such a value exists in the indicated interval), and choose $\lambda^{\circ} = (\lambda^{\circ}_{min} + \lambda^{\circ}_{max})/2$. This final λ° value

is the one used to find a point strictly between between x' and x" from which to launch a new search. This search can optionally be constrained by adding a pseudo-cut (4) for x^o determined from $\lambda^o = \lambda^o_{min}$ (or from a "reverse" pseudo-cut determined from $\lambda^o = \lambda^o_{max}$).

From among the various candidate values xº identified for launching a new search as above, and also from among those that may be identified from applying Condition 1 or 2 for $\lambda^{\circ} >$ 1 (allowing x' and x'' to be interchanged), one may ultimately choose the option such that x^o receives a highest evaluation. This evaluation can be in terms of objective function value (possibly considering directional improvement), or in terms of maximizing the minimum distance of xº from points in a Reference Set. By such a use of a Reference Set, the approach can foster diversity in conjunction with the search for improvement. In fact, the indicated strategies can be used to create rules for a version of Scatter Search that differs from more customary forms of the method.

It should be noted that these strategies for choosing x° vectors can be used without bothering to introduce pseudo-cuts. For example, such a strategy can be employed for some initial duration of search to produce x° trial solutions, and then the pseudo-cuts can subsequently be invoked to impose greater restrictiveness on the search process.

7. CONCLUSION

The proposed collection of pseudo-cut strategies for global optimization expands the options previously available for guiding solution processes for non-convex nonlinear optimization algorithms. These strategies can be used to supplement other approaches for solving such problems, or can be used by themselves. The mechanisms proposed for generating trial solutions can similarly be used in a variety of ways, and may even be used independently of the pseudo-cuts themselves. The demonstration that an exceedingly simplified instance of a pseudo-cut strategy succeeded in enhancing a non-convex optimization method in Lasdon et al. (2010) suggests the potential

Copyright © 2011, IGI Global. Copying or distributing in print or electronic forms without written permission of IGI Global is prohibited.

value of more advanced pseudo-cut strategies as described here, and of empirical studies for determining which combinations of these strategies will prove most effective in practice. The use of pseudo-cuts reinforces the theme of joining mathematically based exact methods for convex problems with special strategies capable of modifying these methods to enable them to solve non-convex problems. In this guise, the proposals of this paper offer a chance to create a wide range of new hybrid algorithms that marry exact and metaheuristic procedures.

REFERENCES

April, J., Better, M., Glover, F., Kelly, J., & Laguna, M. (2006). Enhancing business process management with simulation-optimization. In *Proceedings of the Winter Simulation Conference* (pp. 642-649).

Better, M., Glover, F., & Laguna, M. (2007). Advances in Analytics: Integrating dynamic data mining with simulation optimization. *IBM Journal of Research and Development*, *51*(3-4), 477–487. doi:10.1147/rd.513.0477 Bowman, V. J., & Glover, F. (1972). A note on zero-one integer and concave programming. *Operations Research*, 20(1), 182–183. doi:10.1287/opre.20.1.182

Glover, F. (1989). Tabu Search - Part I. ORSA Journal on Computing, 1(3), 190–206.

Glover, F., Laguna, M., & Marti, R. (2000). Fundamentals of scatter search and path relinking. *Control and Cybernetics*, *29*(3), 653–684.

Lasdon, L., Duarte, A., Glover, F., Laguna, M., & Marti, R. (2010). Adaptive memory programming for constrained global optimization. *Computers & Operations Research*, *37*, 1500–1509. doi:10.1016/j. cor.2009.11.006

Martí, R., Glover, F., & Laguna, M. (2006). Principles of scatter search. *European Journal of Operational Research*, *169*, 359–372. doi:10.1016/j. ejor.2004.08.004

Ugray, Z., Lasdon, L., Plummer, J., & Bussieck, M. (2009). Dynamic filters and randomized drivers for the multi-start global optimization algorithm MSNLP. *Optimization Methods and Software*, *24*, 635–656. doi:10.1080/10556780902912389

Fred Glover is the Chief Technology Officer in charge of algorithmic design and strategic planning initiatives for OptTek Systems, Inc., and holds the title of Distinguished Professor, Emeritus, at the University of Colorado, Boulder. He has authored or co-authored more than 400 published articles and eight books in the fields of mathematical optimization, computer science and artificial intelligence, and is the originator of the optimization search procedure called Tabu Search (Adaptive Memory Programming), for which Google returns more than a million results. Fred Glover is the recipient of the von Neumann Theory Prize, the highest honor of the INFORMS society, and is an elected member of the U. S. National Academy of Engineering. His numerous other awards and honorary fellowships include those from the AAAS, the NATO Division of Scientific Affairs, INFORMS, DSI, USDCA, ERI, AACSB, Alpha Iota Delta and the Miller Institute for Basic Research in Science.

Leon Lasdon received his PhD in Systems Engineering from Case Institute of Technology in 1964. He taught in the Operations Research Department at Case from 1964 to 1977, when he joined the McCombs School of Business at The University of Texas at Austin. He holds the David Bruton Jr. Chair in Business Decision Support Systems in the Information, Risk, and Operations Management Department. Prof. Lasdon is an active contributor to nonlinear programming algorithms and software. He is co-author (with Dan Fylstra) of the Microsoft Excel Solver. His OQNLP and MSNLP multistart solvers for smooth nonconvex optimization are available within GAMS and TOMLAB. His LSGRG2 nonlinear optimizer is available within the Frontline Systems Premium Excel Solver and the multistart systems, and is also widely used in process control. He is the author or co-author of over 120 refereed journal articles and three books. Recent papers are available at www.utexas. edu/courses/lasdon (link to "papers").

Copyright © 2011, IGI Global. Copying or distributing in print or electronic forms without written permission of IGI Global is prohibited.

John Plummer is Senior Lecturer of Quantitative Methods in the McCoy College of Business, Department of Computer Information Systems and Quantitative Methods at Texas State University, San Marcos Texas. He received his PhD degree from the Business School, University of Texas at Austin in 1984, with earlier MBA and BS in Chemical Engineering degrees from Texas A&M. His research interests include implementation and refinement of nonlinear programming algorithms and software, interfaces to algebraic modeling systems, and multi-start heuristics for global optimization. He is co-author of the OQNLP and MSNLP multistart Solvers included in the GAMS modeling language.

Abraham Duarte is an Associate Professor in the Computer Science Department at the Rey Juan Carlos University (Madrid, Spain). He received his doctoral degree in Computer Sciences from the Rey Juan Carlos University. His research is devoted to the development of models and solution methods based on meta-heuristics for combinatorial optimization and decision problems under uncertainty. He has published more than 30 papers in prestigious scientific journals and conference proceedings such as European Journal of Operational Research, INFORMS Journal on Computing, Computational Optimization and Applications or Computers & Operations Research. Dr Duarte is reviewer of the Journal of Heuristic, Journal of Mathematical Modeling and Algorithms, INFORMS Journal on Computing, Applied Soft Computing, European Journal of Operational Research and Soft Computing. He is also member of the program committee of the conferences MAEB, HIS, ISDA or MHIPL.

Rafael Martí is Professor in the Statistics and Operations Research Department at the University of Valencia, Spain. His teaching includes courses on Operations Management in Business, Statistics in Social Sciences, Mathematical Programming for Math majors and Management Science at the Masters and Doctoral level. His research interest focuses on the development of metaheuristics for hard optimization problems. He is co-author of several books (e.g., "Scatter Search" Kluwer 2003 and "The Linear Ordering Problem" Springer 2010) and is currently Area Editor in the Journal of Heuristics and Associate Editor in the Mathematical Programming Computation and the International Journal of Metaheuristics; he has published more than 50 JCR-indexed journal papers.

Manuel Laguna is the MediaOneProfessor of ManagementScience atthe Leeds School of Business of the University of Colorado Boulder. He started his career at the University of Colorado in 1990, after receivingmaster's (1987) and doctoral (1990) degrees in Operations Research and Industrial Engineering from the University of Texas at Austin. He has done extensive research in the interface between computer science, artificial intelligence and operations research to develop solution methods for practical problems in operations-management areas such as logistics and supply chains, telecommunications, decision-making under uncertainty and optimization of simulated systems. Dr. Laguna has more than one hundred publications, including more than sixty articles in academic journals and four books. He is Editor-in-Chief of the Journal of Heuristics, is in the international advisory board of the Journal of the Operational Research Society and has been guest editor of the Annals of Operations Research and the European Journal of Operational Research.

Cesar Rego is a Professor at the School of Business of the University of Mississippi. He received a MSc in Operations Research and Systems Engineering from the School of Technology of the University of Lisbon, and a PhD in Computer Science from the University of Versailles. His research focuses on mathematical optimization, computer science, and artificial intelligence. Dr. Rego's innovations in the field of metaheuristics include the invention of the Relaxation Adaptive Memory Programming (RAMP) approach for solving complex optimization problems.

APPENDIX

Figure 7. Pseudo-code for the Pseudo-Cut Method (initial simplified version)

Initialization

- 1. Let TabuCutList be the memory list of pseudo-cuts with TabuTenure size
- Let m = 0.1, MaxIter = 5 and GlobalIter= 20 Maxpert = 5 and Iter l = 0. % Maxpert is a limit on pert % The preceding values in 2. are suggestive only
- 3. Let P0 be a random point and Best_f = f(P0)

While (*Iter*1 < *GlobalIter*)

- 4. $TabuCutList = \emptyset$
- 5. *improved* = FALSE
- 6. pert = m and Iter 2 = 0
- 7. P1 = LS(P0, f(x), G, S)
- If $(f(P1) \leq Best f)$
 - 8. Best f = f(P1)

While (Iter 2 < MaxIter and ||P1 - P0|| > minDist)

//Begin Stage 1

- 9. Q1 = P0 + (1 + pert)*(P1 P0)
- 10. Remove from TabuCutList the cuts violated at Q1. If no cuts are removed and if there are any cuts retained more than t_2 iterations, drop the oldest. (Disregard this last instruction if 9 and 10 are reached from 16, below.)
- 11. Add to TabuCutList the cut pcut(Q1): $(P1 P0) x \ge (P1 P0) Q1$
- 12. $Q2 = LS(Q1, f(x), G \cup TabuCutList, S)$
- If $(f(Q2) \leq Best_f)$
 - 13. *improved* = TRUE
 - 14. $Best_f = f(Q2); P0 = Q1; P1 = Q2; pert = m$
 - 15. go to 22
- If $(||Q1 Q2|| \le minDist)$
 - 16. Drop the cut just added in 11, set pert = pert + m. If pert > Maxpert, go to 23. Otherwise, return to 9.

Else

17. pert = mIf (Q2 does not satisfy pcut(Q1) with equality (and ||Q2 - Q1|| > minDist))

18. P0 = Q1; P1 = Q2; Proceed to 22 (increase Iter2 and repeat Stage 1)

//Begin Stage 2

```
(Here Q2 satisfies pcut(Q1) with equality and ||Q2 - Q1|| > minDist)
```

- 19. Drop the cut just added in 11 and record P01 = P1 and Q01 = Q1.
- 20. P0 = P1; P1 = Q2; Q1 = P0 + (1 pert)*(P1 P0)
- 21. Execute instructions 10 15, but without dropping any cuts in 10 other than those violated at Q1.
 - If $(||Q1-Q2|| \leq minDist)$
 - 21.1. P0 = Q01 (P1 is unchanged);
 - **Else** ($||Q1 Q2|| \ge minDist$)
 - 21.2. P0 = P01; P1 = Q2
- 22. Iter2 = Iter2 + 1 (Return to 9 if Iter2 < MaxIter.)
- 23. Generate a new point *P*0 by a diversification step, *Iter1=Iter1+1* (and return to 4 if *Iter1 < GlobalIter*)